PROPOSED BUDGET FISCAL YEAR JULY 1, 2021 – JUNE 30, 2022

City Council Presentation Tuesday, April 13, 2021

Eric D. Campbell, City Manager



HARRISONBURG 2039 CAPITAL OF THE SHENANDOAH VALLEY



We are the capital of the Shenandoah Valley.

We provide a quality urban living option for everyone who wants to reside here.

Our diverse population thrives in a welcoming city where all are valued as friends and neighbors.

Our inclusiveness is our strength and reflects the true spirit of our city.

The pillars of our multicultural, multi-ethnic, and multi-generational city consist of a robust economy and a vibrant education epicenter, along with a broad range of amenities that enrich life.

This is made possible by the fiscally sound planning of our staff and elected leaders.



Budget Preparation Process

December 2020

Budget Instructions Distributed to Departments

Community
Contributions
Application
Process
Begins

January 25, 2021

Department
Budget
Submission
Deadline

January 30,

Community Contributions Application Submission Deadline February-March 2021

Department Budget Meetings

Community Contributions Evaluation Committee April 1-9,

City Manager's Budget finalized





Focus of the Proposed Budget

- Balances the budget with no tax increases or utility fee increases
- Uses fund balance to cover capital project expenses and to make up for lost revenue due to the pandemic
- Begins to incorporate some capital improvement projects removed in the amended FY 2020-21 budget
- Implements City Council's 2039 priorities
- Maintains core service levels and existing programs

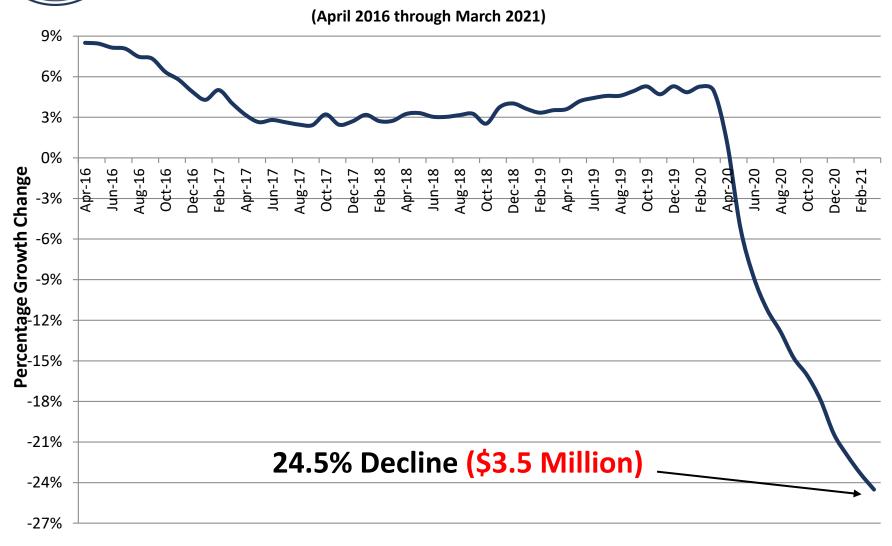


Budget Development Challenges

- Uncertainty of when the COVID-19 pandemic will subside has made it difficult to move forward with confidence that prepandemic revenue numbers will return this fiscal year
- Negative financial impact of the COVID-19 pandemic on meals and lodging tax revenues
- Negative financial impact of the COVID-19 pandemic on water and sewer fee revenues
- Awaiting U.S. Treasury communication on the amount of American Rescue Plan Act funding and usage guidelines

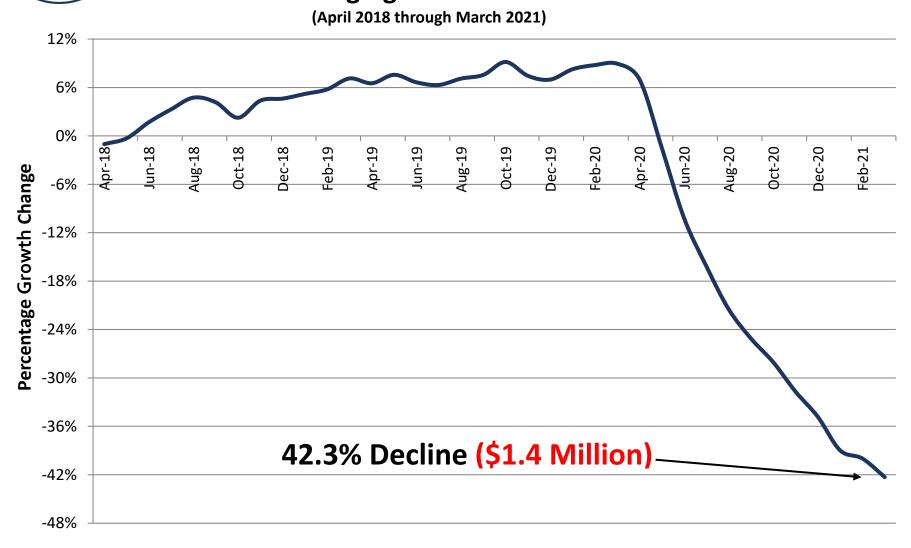


Restaurant Food Tax Revenue





Lodging Tax Revenue





Budget Highlights

\$4 million Transit bus replacement (Transportation Fund)

\$2.9 million Use of fund balance

\$1.29 million 3% cost-of-living increase for employees

\$1.1 million Shenandoah Valley Conference Center

\$722,200 Increased debt service payments related to HHS2 project

\$600,000 Contingency for vehicle/equipment replacement

\$592,900 Increased contribution to Rockingham County for shared services

\$400,000 School bus replacement (School Transportation Fund)

\$300,000 Kids' Castle replacement

\$287,100 Increased contribution to Middle River Regional Jail

No health insurance rate increase



New Positions Effective January 2022

City Manager's Office (General Fund)

Housing Coordinator (FT)-1

Human Resources (General Fund)

• Human Resources Generalist (FT)-1



Community Contributions Funding Recommendations

•32 agencies applied, with requests totaling \$591,831.

• The proposed budget includes \$400,000 in funding for 27 outside agencies.

Budget Overview



Tax and Fee Recommendations

No recommended increases.

Tax Rate	Increase/ Decrease	2020-21 Rate	Proposed 2021-22 Rate
Real Estate	\$0.00/\$100	\$0.86	\$0.86
Personal Property (vehicles)	\$0.00/\$100	\$3.50	\$3.50
Personal Property (business)	\$0.00/\$100	\$2.12	\$2.12
Water*	\$0.00/1000 gal	\$17.95	\$17.95
Sewer*	\$0.00/1000 gal	\$28.75	\$28.75

^{*} Based on avg. residential use of 5000 gallons/month.



All Funds Expenditures

FUND	BUDGET	% of Budget
General	\$ 123,267,878	42%
School	93,257,269	32%
School Nutrition	4,728,200	2%
Emergency Communications Center	8,691,484	3%
Community Development Block Grant	860,818	0%
School Transportation	4,784,222	2%
General Capital Projects	9,132,217	3%
Emergency Comm. Capital Projects	850,000	0%
Water Capital Projects	2,004,908	1%
Sewer Capital Projects	o	0%
Sanitation Capital Projects	O	0%

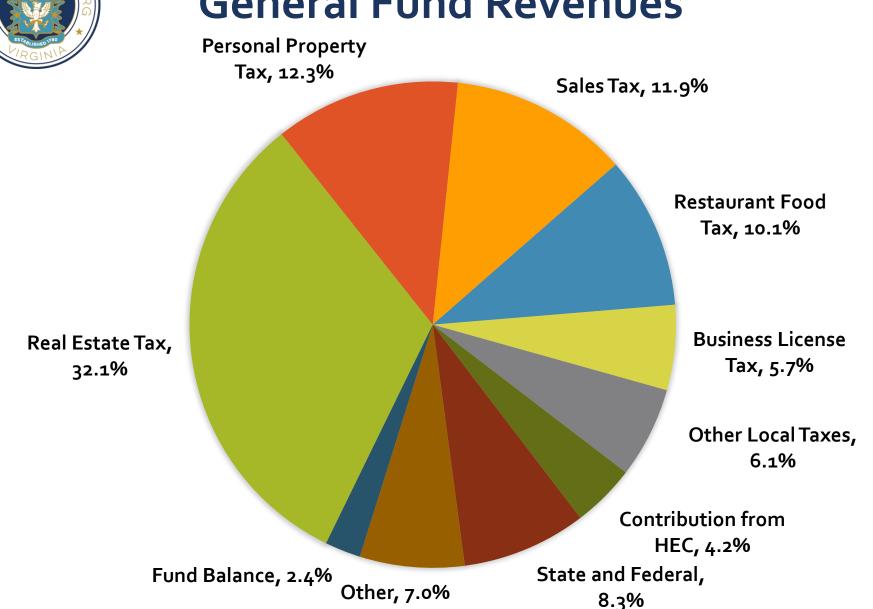


All Funds Expenditures

FUND	BUDGET	% of Budget
Stormwater Capital Projects	\$ 1,279,979	0%
Water	11,251,650	4%
Sewer	12,410,149	4%
Public Transportation	12,384,634	4%
Sanitation	4,606,113	2%
Business Loan Program	100,000	0%
Stormwater	1,330,680	0%
Central Garage	1,853,070	1%
Central Stores	190,427	0%
Total	\$ 292,983,698	



General Fund Revenues



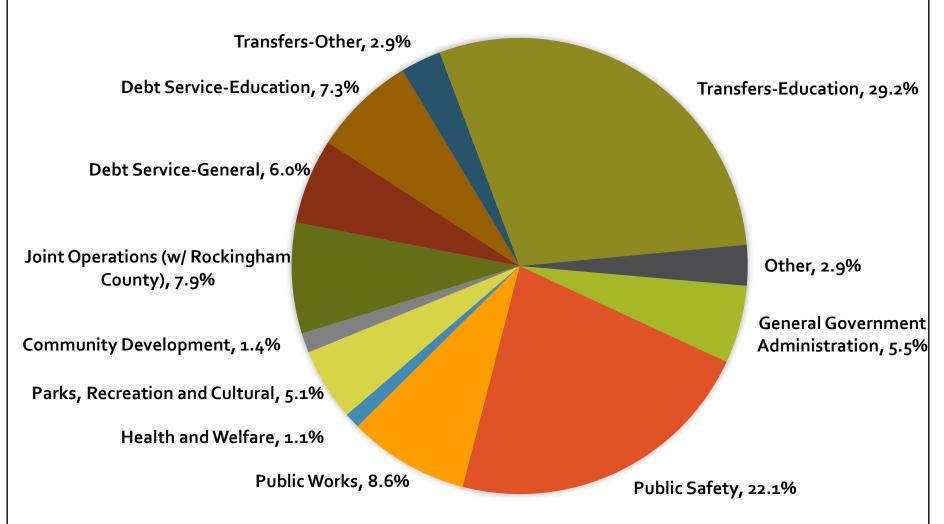


Comparison of Revenues – General Fund

FUNCTION	FY 2021 Adopted		Increase (Decrease)	% Change
General Property Taxes	\$51,950,600	\$55,196,700	\$3,246,100	6%
Other Local Taxes	42,523,300	43,196,700	673,400	2%
Permits and Fees	577,950	577,950	O	0%
Fines and Forfeitures	719,500	580,000	(139,500)	-19%
Use of Money and Property	65,000	65,000	O	0%
Charges for Services	1,338,400	1,303,400	(35,000)	-3%
Miscellaneous	7,461,545	5,892,600	(1,568,945)	-21%
Recovered Costs	973,602		(4,252)	0%
State Revenue	10,383,433	10,154,133	(229,300)	-2%
Federal Revenue	47,500		0	0%
Nonrevenue Receipts	50,000	50,000	0	0%
Transfers	2,310,400	2,310,400	0	0%
Fund Balance	0	2,924,145	2,924,145	0%
Total	\$118,401,230	\$123,267,878		



General Fund Expenditures





Comparison of Expenditures – General Fund

FUNCTION			Increase (Decrease)	% Change
General Government Admin	\$6,516,646	\$6,804,705	\$288,059	4%
Public Safety	26,460,659	27,260,626	799,967	3%
Public Works	10,209,298	10,553,886	344,588	3%
Health and Welfare	1,532,773	1,364,792	(167,981)	-11%
Parks, Recreation and Cultural	6,239,844	6,322,111	82,267	1%
Community Development	1,741,083	1,711,402	(29,681)	-2%
Joint Operations (R'ham Cty)	9,098,050	9,690,900	592,850	7%
Debt Service-General	6,969,130	7,455,159	486,029	7%
Debt Service-Education	8,747,955	8,984,094	236,139	3%
Transfers-Other	2,923,783	3,557,977	634,194	22%
Transfers-Education	36,008,259	36,008,259	0	0%
Other	1,953,750	3,553,967	1,600,217	82%
Total	\$118,401,230	\$123,267,878	\$4,866,648	4.1%

City Schools

HIGHLIGHTS

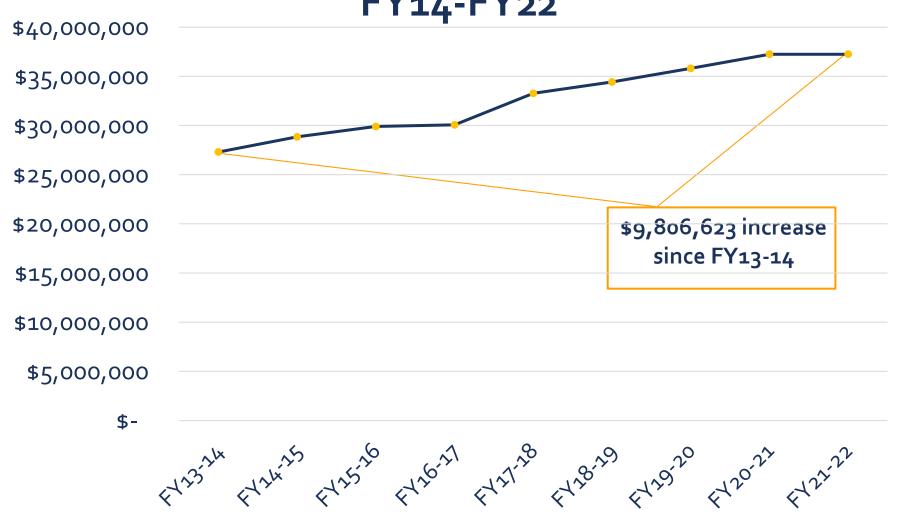


Funding in Proposed FY2021-22 Budget for Services Supporting City Schools

FUNCTION				Percentage Change
School Fund	\$85,571,673	\$93,257,269	\$7,685,596	9%
School Nutrition Fund	\$4,543,180	\$4,728,200	\$185,020	4%
School Transportation				
Fund	\$4,150,763	\$4,784,222	\$633,459	15%
Debt Service-Education	\$8,747,955	\$8,984,094	\$236,139	3%



Local Appropriation to City Schools FY14-FY22





Local School Expenditures Compared to Required Local Effort (RLE)

Requi	red Effort
(RLE)	
•	C1

Actual Local Difference Expenditures (\$)

Difference (%)

FY 19-20	\$15,913,688	\$31,083,405	\$15,169,717	95.32%
FY18-19	\$15,686,579	\$34,072,215	\$18,385,641	117.21%
FY 17-18	\$15,635,132	\$33,668,811	\$18,033,679	115.34%
FY 16-17	\$15,112,784	\$29,433,803	\$14,321,019	94.76%
FY 15-16	\$14,488,045	\$29,825,653	\$15,337,608	105.86%
FY 14-15	\$13,774,962	\$29,013,953	\$15,238,991	110.63%
FY 13-14	\$13,908,880	\$28,131,371	\$14,222,491	102.25%



Pandemic's Impact on HHS2 Funding

- The economic impact of the pandemic on the community is substantial, with soaring unemployment rates, declining tax revenues, and residents and businesses struggling to cover costs of rent, leases, and mortgages.
- It is neither financially prudent nor in the community's best interest to propose any property tax increase during the pandemic.
- The City developed economic indicator benchmarks that will be used to determine when the local economy has recovered to the point that the HHS2 project can resume.

Future Outlook

The pandemic continues to impact our local economy. As a result there are continued revenue shortfalls in comparison to pre-pandemic fiscal years.



American Rescue Plan Act

- First payment expected no later than 60 days after enactment (March 11, 2021) and second payment no earlier than 12 months after first payment
- Funds can be used until December 31, 2024
- Awaiting official communication from U.S. Treasury on the amount Harrisonburg will receive
- Awaiting guidance from U.S. Treasury on eligible uses

Budget Calendar

Tuesday, April 13, 2021 at 7:00pm

City Council Meeting

 City Manager's FY21-22 Budget Presentation

Wednesday, April 14, 2021 at 2:00pm

Finance Committee Meeting

 City Manager's FY21-22 Budget Overview

Thursday, April 22, 2021 at 5:00pm

City Council Work Session 1

Tuesday, April 27, 2021 at 7:00pm

City Council Meeting

 Proposed FY21-22 Budget Public Hearing Thursday, May 6, 2021 at 5:00pm

City Council Work Session 2

Tuesday, May 11, 2021 at 7:00pm City Council Meeting

- First Reading of FY 21-22 Budget
- Real Estate Tax Rate Public Hearing

Tuesday, May 25, 2021 at 7:00pm City Council Meeting

 Second Reading and Adoption of FY21-22 Budget

Monday, May 31, 2021

Final Date for Budget Adoption as Required by City Charter The City Manager's Proposed Budget,
Budget in Brief, and Proposed Community
Contributions Funding Recommendations
are available online at:

https://www.harrisonburgva.gov/budget